# Extended School Year (ESY) Training Series Modules

Overview: In order to support LEAs and nonpublic programs in preparing for ESY programming and services, OSSE has created a four-part training series.

- Module I: ESY Eligibility Determinations
  - Audience: IEP team members and special education administrators
- Module II: Documentation of ESY in the Special Education Data System (SEDS)
  - Audience: IEP team members and special education administrators
- Module III: ESY and the Transportation Online Tool for Education (TOTE)
  - Audience: TOTE users and special education administrators
- Module IV: ESY Module in the Statewide Longitudinal Education Data system (SLED)
  - Audience: SLED administrators and special education administrators

# **Extended School Year (ESY)**

Module III: ESY and the Transportation Online Tool for Education (TOTE)



Spring 2016



## **Agenda**

- A. TOTE Overview
- B. Role of TOTE in ESY Certification
- C. Accessing TOTE
- D. Additional Resources



### **TOTE Overview**

#### **TOTE Overview**

- TOTE helps streamline the transportation facilitation process with less manual submission, greater transparency and more reliable child data exchange between schools, LEAs, student case managers/IEP team members.
- The information delivered in TOTE assists OSSE DOT in providing safe, reliable and efficient transportation services that support and enhance learning opportunities for eligible students of the District of Columbia.
- TOTE receives updated student eligibility, enrollment and accommodation data from SEDS daily in order for users to enter student transportation request forms.
- Student data must be updated on a finalized IEP form in SEDS in order for it to feed into the TOTE system. Information completed in the workspace or that is left in draft mode will not make it into TOTE.



### Role of TOTE in ESY Certification

### **ESY Certification**

Per the OSSE 2011 ESY Policy, each spring all LEAs must certify ESY data to OSSE by the first Monday in May.

- Purpose of Certification
  - Assists LEAs and nonpublic programs in appropriate planning and staffing for the summer months
  - Assists OSSE in anticipating state-level expenses and transportation needs

### **ESY Certification**

#### STEPS to certify ESY data:

- Ensure student-level decisions on ESY eligibility status, goals and services, and transportation are updated and accurate in SEDS as part of a finalized current IEP.
- 2. Enter ESY calendar and bell times into TOTE.
- 3. Confirm student eligibility and ESY location information in TOTE.
- 4. Submit transportation requests for all students requiring services in TOTE.
- 5. Ensure required ESY data is entered into the ESY Module for SLED.



# **Accessing TOTE**

### Logging into OSSE TOTE

OSSE <u>Transportation</u> <u>Online</u> <u>Tool for</u> <u>Education</u>

#### How to request Access to OSSE-TOTE?

#### Intuit QuickBase

Jason (OSSE) Campbell has shared a QuickBase app with you.

#### Note from Jason (OSSE) Campbell:

I want to share the QuickBase OSSE TOTE 6.0 app with you.

The OSSE Transportation Online Tool for Education (OSSE TOTE 6.0) application is the place all LEAs will submit school calendar, bell time information, and complete the process of requesting transportation services.

#### Open OSSE TOTE 6.0

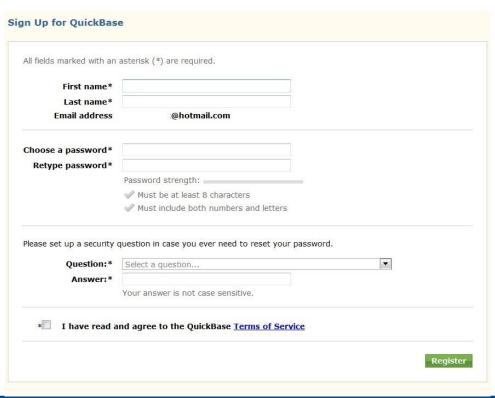
This invitation was sent by Intuit QuickBase -- the fastest way to automate your business processes, enabling your team to collaborate efficiently while saving time and increasing productivity.

Note: If you have trouble using the links above, copy and paste the following Web address into the address bar of your browser: https://octo.quickbase.com/db/bh9fgniun

### Logging into OSSE TOTE

OSSE <u>Transportation</u> <u>Online</u> <u>Tool for</u> <u>Education</u>

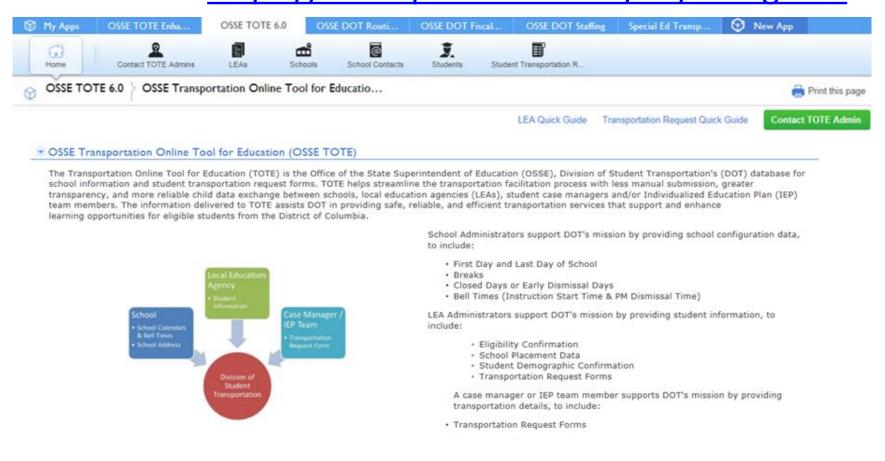
- Users will register with QuickBase.
- OSSE TOTE username is email address at which registration was received.



### Logging into OSSE TOTE

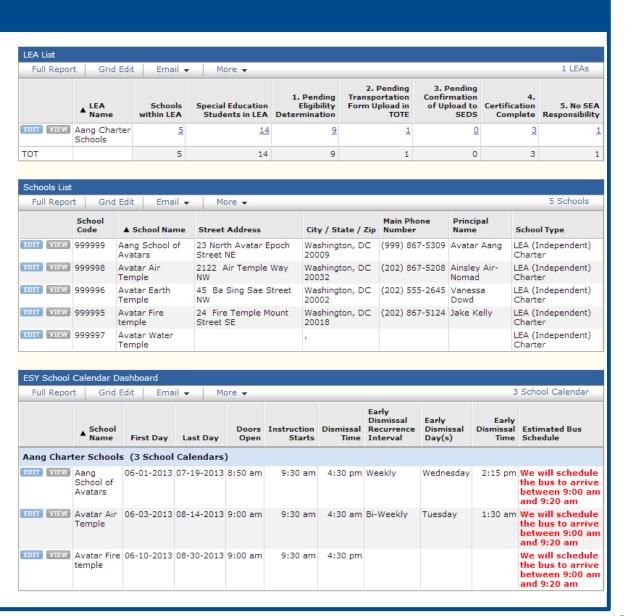
OSSE <u>Transportation</u> <u>Online</u> <u>Tool for</u> <u>Education</u>

#### The URL is <a href="https://octo.quickbase.com/db/bh9fgniun">https://octo.quickbase.com/db/bh9fgniun</a>



#### **OSSE TOTE: Sample Dashboard**

The User's role in OSSE TOTE will determine the dashboard view and available functionality.



### **OSSE TOTE: Functionality**

- LEA Administration
  - Users have the capability to edit details for LEAs that fall under their respective jurisdictions.
- Users view the LEA(s) within their jurisdiction Users can view the ESY certification status of all children by category and LEA.

LEA List								
Full Report   Grid Edit   Email →   More → 1 LEAs								
	▲ LEA Name	Schools within LEA	Special Education Students in LEA		2. Pending Transportation Form Upload in TOTE	3. Pending Confirmation of Upload to SEDS	4. Certification Complete	5. No SEA Responsibility
EDIT VIEW	Aang Charter Schools	<u>5</u>	<u>14</u>	9	1	0	3	1
тот		5	14	9	1	0	3	1

### **OSSE TOTE: Functionality (continued)**

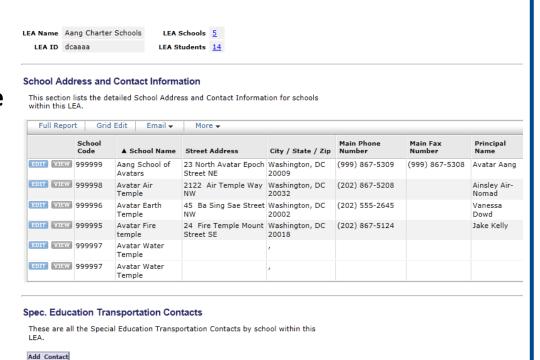
Full Report

Grid Edit

Email +

#### **LEA Administration**

- Users can view LEA information by accessing the LEA Form.
- This is the full ESY report for the individual LEA.
- Here the user can view/edit information pertaining to all schools within the LEA, to include:
  - Special Education
     Transportation Contacts
  - ESY Certification
     Student Status Summary
  - Student ESY Certification Details



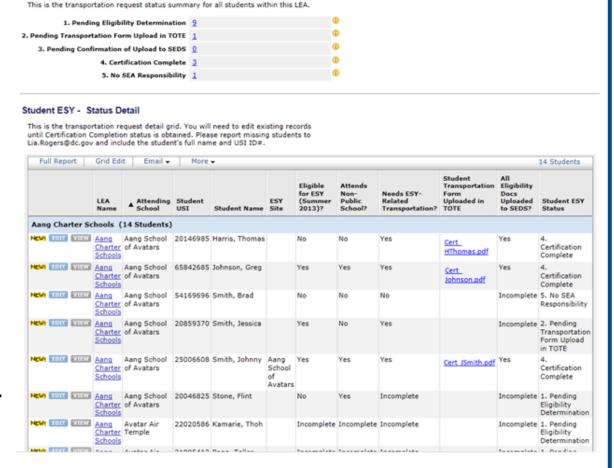
9 Contacts

#### **OSSE TOTE: Functionality (continued)**

Student Summary By Status

#### **LEA Administration**

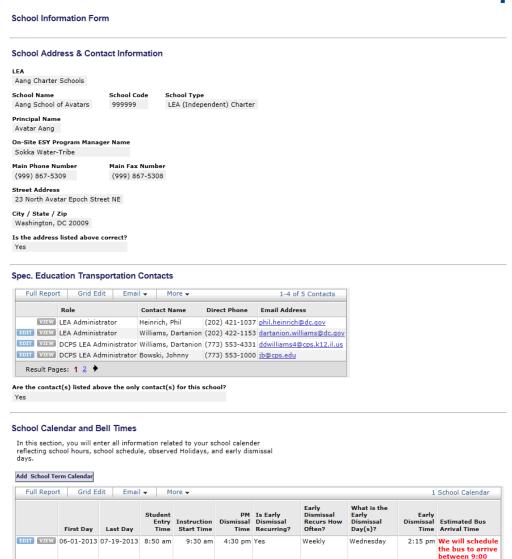
- In addition to the ESY Certification Status Summary, users can view the certification detail for students under their LEA jurisdiction.
- The Student Status Detail
  - This is the full report used to certify students for ESY 2016.



### **OSSE TOTE: Functionality (continued)**

#### **School Administration**

- Users can view/edit the following school information by accessing the School Information Form
  - Confirmation of ESY program
  - Special Education
     Transportation Contacts
  - School Calendar & Bell Times
  - Configure bell times for multiple programs
- Users will need to submit an EMI form to PCSB to edit:
  - School Address & Contact
     Information



am and 9:20 am



#### **Certification Deadline Reminder**

ESY – May 2, 2016 SY – June 6, 2016

Please submit your ESY and SY calendar(s) and transportation requests at the same time if that information is available.

#### **Additional Resources**

TOTE Support Line: (202) 576-5520